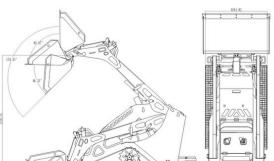
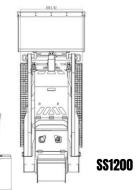
ENGINE	SS 1200	SS 1000
ENGINE TYPE	Water cooled 4 cycle diesel engine with 3-cylinder, EPA Tier 4	
MODEL NAME	KUBOTA D1703-M	
TOTAL DISPLACEMENT	100.5 cu.in. (1,647 cm³)	
ENGINE POWER SAE J1995 GROSS	24.8 HP (18.5 kw/rpm)	
RATED SPEED	2,200 rpm	
LOW IDLING SPEED	1,100 rpm	
DIMENSIONS		
OVERALL LENGTH-TRANSPORT (W/STD BUCKET PARALLEL TO GROUND	111.1" (2,824 mm)	113.9" (2,879 mm)
OVERALL LENGTH (W/O BUCKET)	83.7" (2,128 mm)	83.9" (2,130 mm)
OVERALL HEIGHT	61" (1,540 mm)	65.7" (1,670 mm)
OVERALL WIDTH	41" (1,042 mm)	36" (914 mm)
OPERATING WEIGHT (W/O OPERATOR)	3,527 lbs (1,600 kg)	3,527 lbs (1,600 kg)
RATED OPERATING CAPACITY (35%)	1,200 lbs (544 kg)	1,200 lbs (544 kg)
TIPPING LOAD	3,429 lbs (1,555 kg)	3,429 lbs (1,555kg)
WHEELBASE	42.9" (1,090 mm)	42.5" (1,080 mm)
HINGE PIN HEIGHT AT MAX. LEFT	84.3" (2,140 mm)	83.5" (2,120 mm)
REACH AT MAX. LEFT AND 45° DUMP	16.7" (425 mm)	23.2" (590 mm)
TRACK WIDTH	9.1" (230 mm)	7.8" (200 mm)
GROUND CLEARANCE	11" (279 mm)	14.9" (380 mm)
ANGLE OF DEPARTURE	31°	30°
PERFORMANCE		
ATTACHMENT MOUNTING SYSTEM	CII (Common Industry Interface) or 2 Lever Quick- Attach	
TRAVEL SPEED (FWD/REV)	4.94 mph (7.96 km/h)	
BATTERY CAPACITY	12V, 60Ah	
AUXILIARY HYDRAULIC FLOW	11 gal/min (41.8 L/min)	
SECONDARY AUXILIARY HYDRAULIC FLOW	2.6 gal/min (9.9 L/min)	

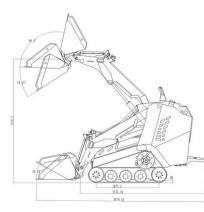


AUXILIARY HYDRAULIC PRESSURE

SERVICE AND FILL CAPACITIES FUEL TANK CAPACITY

HYDRAULIC SYSTEM





2,755 psi (19 mPa)

8.5 gal (32L) 8.5 gal (32L)



**SS1000** 

SPARTAN



**MINI TRACK LOADER** 





# **Spartan SS1000**

**36" Wide** Same Power, **More Accessibility.** 



## **Spartan SS1200**

**42" Wide** More Stability, **More Potential.** 

# 

**Unleash the Power, Empowering Every Move.** 





#### **Engine** Kubota D1703

**24.8 HP 18.5 kW Power 97.4 Nm 71.8lb-ft TORQUE 2,200 rpm Unmatchable fuel efficiency** 



# **Driving Motor**

**POCLAIN PLUNGER DRIVING MOTOR Constant High Pressure Output Unbeatable Breaking Force** 

3



#### TANK STYLE CHASSIS SYSTEM

The independent chassis, with a tankstyle design, evenly distributes weight for enhanced stability and durability, while anti-vibration tracks improve comfort and reduce operator fatigue.



With strong load resistance and wear reduction, this design enhances durability, minimizes maintenance, and ensures seamless compatibility with CII and other brands.



#### **Powder coated finishing**

With a smooth, rust-resistant finish that resists scratches, it maintains a lasting, professional look for a tough and polished appearance.

#### **Heavy Duty Boom**

The heavy-duty boom with protected internal hydraulic lines offers enhanced durability, making it ideal for high-intensity tasks with greater longevity and reduced maintenance needs.





### **Higher Platform clearer view Reduced blind spots**

Easily change attachments to adapt to any task, staying in control and fully aware of everything happening on your job site.



#### **Hydraulic Joystick Control**

The ergonomic grip fits the natural hand curve, while the intuitive dualhand layout and multi-function joystick controls simplify operation and reduce unnecessary movements.



#### **Password Keyless Start**

- Preventing loss or theft
- Optional Key start

#### **Digital Monitor Screen**

- Displays real-time data
- Clear and intuitive for operation



#### **Standard Duo Auxiliary**

Dual auxiliary ports offering both high and low flow, delivering powerful performance with precise control. Quick-release mechanism ensures effortless attachment changes.

5



#### **Parking Lock & Boom Lock**

The parking lock secures the machine during breaks, while the boom lock prevents unintended movements for added safety.





#### **Secure Tie Down Point for Transport**

Provides secure anchor points to keep the loader stable during transport, preventing movement or shifting on trailers.



#### **Emergency Kill Switch**

Instantly shuts down the machine in case of emergencies.



Boost visibility and safety in low light, ensuring confident navigation in the dark.





**3-Point Contact** 

Guarding you on every climb, the 3-point contact system ensures safety when getting on and off.





Comfortable Working Platform, With Soft Cushion

#### **Standing Platform**

Durable suspension springs absorb shocks and vibrations, providing a steady and balanced platform for enhanced stability.



#### **Hose Guide**

Protects hoses from external impacts and friction wear, ensuring proper alignment for smooth hydraulic flow and extended lifespan.





**Durable and anti-vibration tracks** 



**12V Charging Port** 



**Floating Function** 



Easy Access to the Engine Bay



Oil Change?

Just Take off One panel!






**Grease Point Across the Body** 



Service Free Rollers Grease Tensioning Tracks



# 2-Years / 2,000hrs Warranty\* \*Includes Labour and Parts

#### **Comprehensive Coverage**

The warranty covers both labour and parts, ensuring your machine is protected from manufacturing defects or unexpected issues during the warranty period.

#### **Extended Peace of Mind**

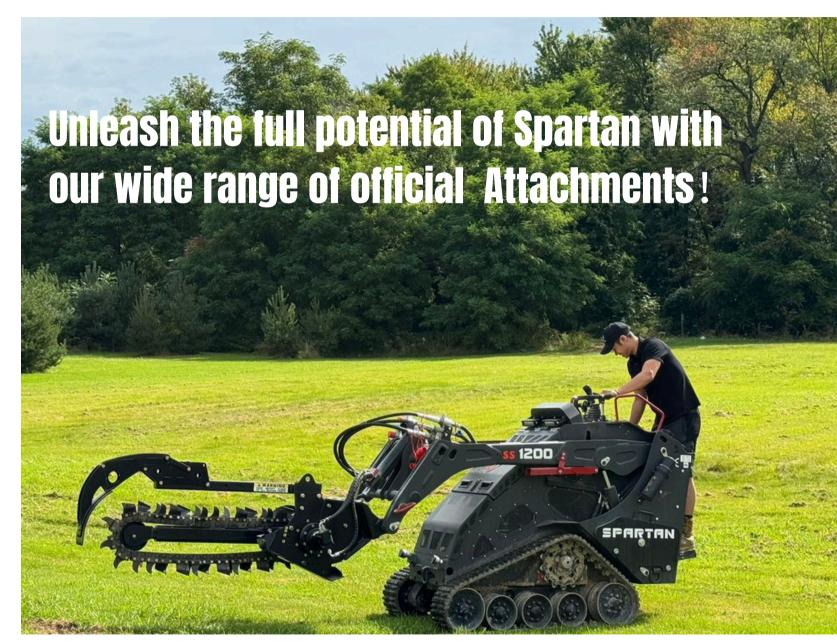
Whether you work long hours or over multiple years, this dual-condition warranty ensures reliability and support for up to 2 years or 2,000 hours of use, whichever comes first.

#### **Dealer Support**

Experience exceptional service with VEMENG's expert dealers, backed by factory training and efficient inventory management. Enjoy comprehensive support, prompt assistance, and access to reliable full-time technicians, all supported by a well-stocked inventory.







For a full list of attachments visit www.vmengmachinery.com